Schools Financial Benchmarking

Benchmarking charts

Show grouping: Total expenditure

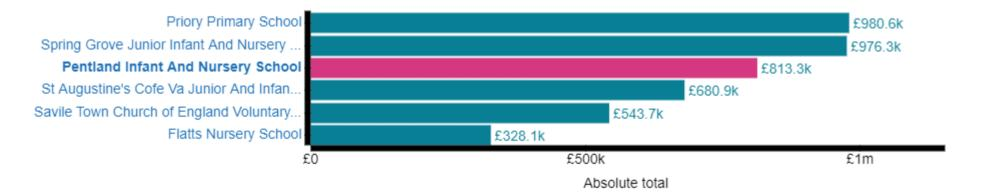
Show value: Absolute total

The data below is from the latest year available. For maintained schools this is 2020 - 2021, academies from 2020 / 2021

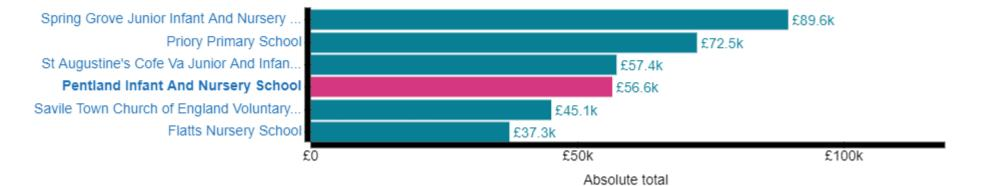
Total expenditure



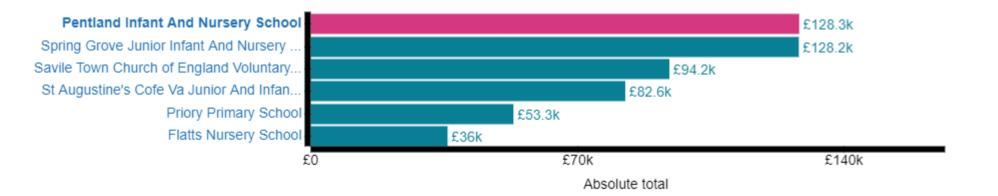
Staff total



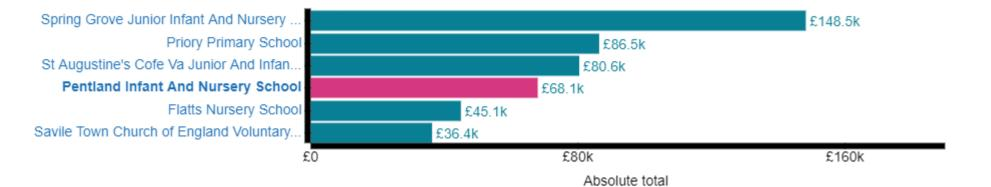
Premises total




Occupation total



Supplies and services total




Interest charges for loans and banking



Absolute total

Community expenditure total



Absolute total

Special facilities total

